



ELDORA VSP.60.AAA.04.04 | POLYCRYSTALLINE SOLAR PV MODULES | 60 CELLS | 270-285 WATT

# ELDORA NEO 60 SILVER 4BB SERIES





# PERC TECHNOLOGY

the next generation module































#### **QUALITY AND SAFETY**

- ♦ 27 years of linear power output warranty \*\*
- Rigorous quality control meeting the highest international standards
- 100% EL tested to ensure micro crack free modules
- Certified for PID resistance\*

- Certified for salt mist corrosion resistance severity VI\*
- Certified for ammonia resistance\*
- ◆ Compatible with K2, HILTI & Schletter structures for short and long side clamping\*

#### **APPLICATIONS**

- ♦ On-grid large scale utility systems
- On-grid rooftop residential and commercial systems
- ♦ Off-grid residential systems







# TECHNICAL DATA

ELDORA neo 60 - SILVER 4BB SERIES



# THIS DATASHEET IS APPLICABLE FOR: ELDORA VSP.60.AAA.04.04 (AAA=270-285)

# Electrical Data<sup>1</sup> All data refers to STC (AM 1.5, 1000 w/m², 25 °C)

Peak Power P <sub>max</sub> (Wp)	270	272.5	275	277.5	280	282.5	285
Maximum Voltage V <sub>mpp</sub> (V)	31.0	31.1	31.2	31.3	31.3	31.4	31.5
Maximum Current I <sub>mpp</sub> (A)	8.70	8.76	8.82	8.88	8.94	9.00	9.05
Open Circuit Voltage V <sub>oc</sub> (V)	38.3	38.4	38.5	38.6	38.7	38.9	39.0
Short Circuit Current I <sub>sc</sub> (A)	9.15	9.21	9.27	9.34	9.40	9.47	9.53
Module Efficiency (%)	16.6	16.8	16.9	17.1	17.2	17.4	17.5

1) STC:1000 w/m² irradiance, 25°C cell temperature, AM1.5g spectrum according to EN 60904-3.

Average relative efficiency reduction of 5% at 200 w/m² according to EN 60904-1.

### **Electrical Parameters at NOCT<sup>2</sup>**

Power (W)	197.8	199.1	200.7	202.5	204.7	205.8	209.5
V@P <sub>max</sub> (V)	28.0	28.0	28.1	28.2	28.2	28.3	28.4
I@P <sub>max</sub> (A)	7.06	7.11	7.15	7.20	7.25	7.31	7.37
V <sub>oc</sub> (V)	35.6	35.6	35.7	35.8	35.9	35.9	36.0
I <sub>sc</sub> (A)	7.49	7.56	7.62	7.68	7.74	7.80	7.86

2) NOCT irradiance 800 w/m², ambient temperature 20°C, wind speed 1 m/sec

# Temperature Coefficients (Tc) permissible operating conditions

Tc of Open Circuit Voltage (β)	- 0.31%/°C
Tc of Short Circuit Current (α)	0.057%/°C
Tc of Power (γ)	-0.40%/°C
Maximum System Voltage	1000 V
NOCT	45°C ± 2°C
Temperature Range	-40°C to + 85°C

#### **Mechanical Data**

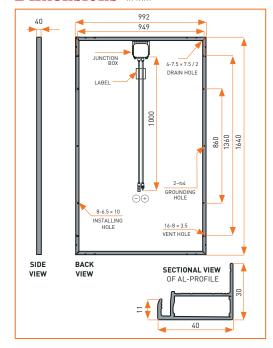
Length × Width × Height	1640 mm × 992 mm × 40 mm
Weight	18.50 kg
Junction Box	IP67, 3 Bypass diodes
Cable & Connectors	1000 mm length cables, SOLARLOK PV4 connectors (MC4 compatible)
Application Class	Class A (Safety class II)
Superstrate	High transmission low iron tempered glass, AR coated
Cells	60 Polycrystalline PERC solar cells, 4 bus bars
Cell Encapsulant	EVA (Ethylene Vinyl Acetate)
Back Sheet	Composite film
Frame	Anodized aluminium frame with twin wall profile
Mechanical Load Test	5400 Pa
Maximum Series Fuse Rating	15 A

## **Warranty and Certifications**

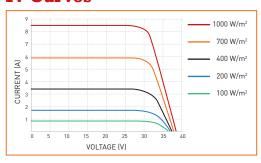
Product Warranty**	12 years
Performance Warranty**	Linear Power Warranty for 27 years with 2.5% for 1st year degradation and 0.67% from year 2 to year 27
	IEC 61215 Ed2*, IEC 61730*, IEC 61701*, IEC 62716*, UL1703*, CE*, MCS*, CEC*, PV Cycle*, IEC 62804*, CAN/CSA 61730*, CEC (Australia)*, JET*

#### \* All (\*) certifications under progress.

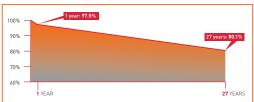
#### Dimensions in mm



#### **IV Curves**



# **Performance Warranty**



# **Packaging Information**

Container	20'GP	40'GP	40'HC
Pallets/Container	10	28	28
Pieces/Container	250	700	700

sales@vikramsolar.com



www.vikramsolar.com

CAUTION: READ SAFETY AND INSTALLATION MANUAL BEFORE USING THE PRODUCT.

Specifications included in this datasheet are subject to change without notice. Electrical data without guarantee. Please confirm your exact requirement with the company representative while placing your order

<sup>\*\*</sup> Refer to Vikram Solar's warranty document for terms and conditions.